

FASTON | FASTON 187

TE Internal #: 1217050-1

PCB Terminals, Tab, Mating Tab Width .187 in [4.75 mm], Through Hole - Screw, Tin Plating, None, Stud Hole, Bag, FASTON 187

View on TE.com >




Terminals & Splices > PCB Terminals











PCB Terminal Type: Tab

Mating Tab Width: 4.75 mm [.187 in]

Mating Tab Thickness: .81 mm [.032 in]

Termination Method to Printed Circuit Board: Through Hole - Screw

Terminal Plating Material: Tin

Features

Product Type Features

PCB Terminal Mounting Style	Stud Mount
Configuration Features	
Stud Hole	Yes
Terminal Angle	45 °
Body Features	
Plating Thickness	1.01 μm[40 μin]
Contact Features	
PCB Terminal Type	Tab
Mating Tab Width	4.75 mm[.187 in]
Mating Tab Thickness	.81 mm[.032 in]
Terminal Plating Material	Tin
Contact Underplating Material	None
Terminal Size	4.75
Terminal Orientation	45 Bend



Termination Features

Termination Method to Printed Circuit Board	Through Hole - Screw
Product Terminates To	Printed Circuit Board
Dimensions	
Stud Diameter	5.05 mm[.2 in]
Usage Conditions	
Insulation Option	Uninsulated
Operating Temperature Range	-40 - 105 °C[-40 - 221 °F]
Packaging Features	
Packaging Quantity	1000

Bag

Product Compliance

Packaging Method

For compliance documentation, visit the product page on TE.com>

EU RoHS Directive 2011/65/EU	Compliant
EU ELV Directive 2000/53/EC	Compliant
China RoHS 2 Directive MIIT Order No 32, 2016	No Restricted Materials Above Threshold
EU REACH Regulation (EC) No. 1907/2006	Current ECHA Candidate List: JUNE 2022 (224) Candidate List Declared Against: JUNE 2022 (224) Does not contain REACH SVHC
Halogen Content	Low Halogen - Br, Cl, F, I < 900 ppm per homogenous material. Also BFR/CFR/PVC Free
Solder Process Capability	Not applicable for solder process capability

Product Compliance Disclaimer

This information is provided based on reasonable inquiry of our suppliers and represents our current actual knowledge based on the information they provided. This information is subject to change. The part numbers that TE has identified as EU RoHS compliant have a maximum concentration of 0.1% by weight in homogenous materials for lead, hexavalent chromium, mercury, PBB, PBDE, DBP, BBP, DEHP, DIBP, and 0.01% for cadmium, or qualify for an exemption to these limits as defined in the Annexes of Directive 2011/65/EU (RoHS2). Finished electrical and electronic equipment products will be CE marked as required by Directive 2011/65/EU. Components may not be CE marked. Additionally, the part numbers that TE has identified as EU ELV compliant have a maximum concentration of 0.1% by weight in homogenous materials for lead, hexavalent chromium, and mercury, and 0.01% for cadmium, or qualify for an exemption to these limits as defined in the Annexes of Directive 2000/53/EC (ELV). Regarding the REACH Regulation, the information TE provides on SVHC in articles for this part number is based on the latest European Chemicals Agency (ECHA) 'Guidance on requirements for substances in articles' posted at this URL: https://echa.europa.eu/guidance-documents/guidance-on-reach





































Also in the Series | FASTON 187





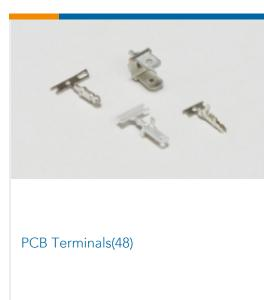





Insertion & Extraction Tools(1)



Joints & Splices(1)





Quick Disconnects(213)



Documents

Product Drawings

187 FASTON, TAB, TPBR

English

CAD Files

3D PDF

3D

Customer View Model

ENG_CVM_CVM_1217050-1_D.2d_dxf.zip

English

Customer View Model

ENG_CVM_CVM_1217050-1_D.3d_igs.zip

English

Customer View Model

ENG_CVM_CVM_1217050-1_D.3d_stp.zip

English

By downloading the CAD file I accept and agree to the **Terms and Conditions** of us

Product Specifications

Product Specification

English